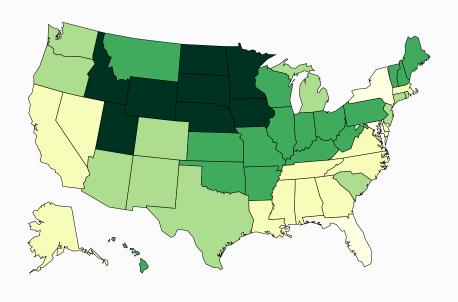
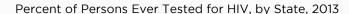
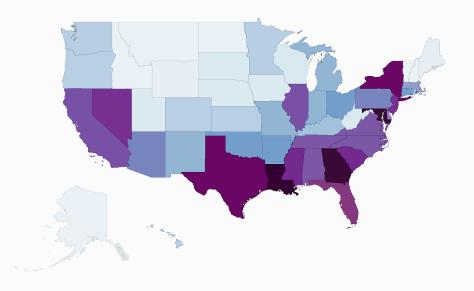
HIV TESTING AND NEW DIAGNOSES IN U.S. STATES





77.5% to 50.0% 44.1% to 40.0% 34.9% to 28.4%

49.9% to 44.2% 39.9% to 35.0%



Rates of Persons Newly Diagnosed with HIV, by State, 2013

☐ 0 to 4
☐ 11 to 12
☐ 21 to 28
☐ 5 to 6
☐ 13 to 14
☐ 29+
☐ 7 to 8
☐ 15 to 18
☐ Rates displayed are per 100,000 people

We need to identify persons earlier in the course of HIV infection so that they can maximally benefit from treatment and prevent onward transmission, which will require that we re-double our efforts and emphasize more widespread HIV testing.

- Michael Mugavero, MD, MHSc, Professor, Division of Infectious Diseases University of Alabama at Birmingham, School of Medicine

SOURCE: Centers for Disease Control and Prevention (CDC)

